Panel Mount LED Sealed Pushbutton Switches





Agency Approvals

Agency	Agency File Number		
c SU °us	E511181		

Specifications

Function	SPDT or DPDT			
Contact Arrangement	N.O. And N.C.			
Mounting Type	Threaded front panel mount			

Mechanical Characteristics

Operating Life	Momentary 1,000,000 cycles Lock 100,000 cycles
Total Travel	1.2 ± 0.3 mm
Operating Force	3.0 max.

Flectrical Characteristics

Liectifical Offaracteristics					
Contact Rating	Ith 5A / 250 VAC 3A / 250 VAC 1A / 30 VDC				
Operating Life	Momentary 100,000 cycles Lock 50,000 cycles				
Dielectric Strength	2,000 V RMS @ sea level				
Insulation Resistance	100 MΩ min. @ 500 VDC				
Initial Contact Resistance	50 mΩ max. Initial value				

Environmental Characteristics

Operating Temperature	-25°C to 55°C			
Sealing / Protection	IP65 or IP40			

Notes

Specifications and materials listed above are for switches with standard options. For information on specific and custom switches, please contact Customer Service.

Description

PLP16 series is compact switch for panel mounted pushbutton with or without illumination, the product has reduced size of Ø16mm can handle SPDT or DPDT circuit which provide space saving to the applications need. This series offers flexibility on CAP sizes, styles and colors as complete products or separate components with easy installation. The smaller switches are suitable for wide range of control and signalling products on small machines and control panels.

Features & Benefits

- Illuminated & non-illuminated type
- Momentary or lock version
- IP65 or IP40 sealed
- 1,000,000 life cycle
- Choices of colors on LED illumination
- Various actuator sizes and styles
- Withstand high shock and vibration application

Applications

- Industrial control panel
- Off-road transportation
- Machine and equipment
- Production control indicator

Materials

Bushing	PEI				
Base / LED Holder	PBT				
Actuator	PC				
Internal Assembly	POM/PC				
Spring	Steel (SUS304)				
Sealing / O-ring	Silicone				
Terminals	Brass, Gold over Nickel plated				
Contact	Phosphorus Bronze, Silver plated				

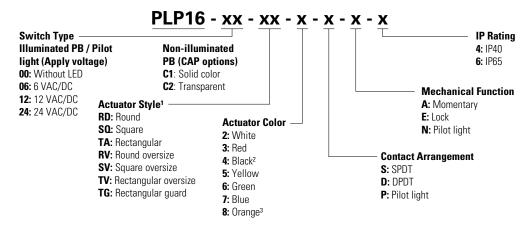


Panel Mount LED Sealed Pushbutton Switches



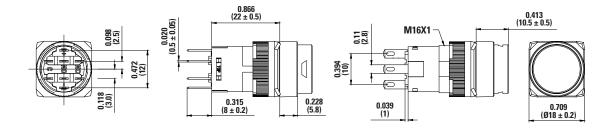
Ordering Number

To order, simply select desired option from each category and place in the appropriate box.

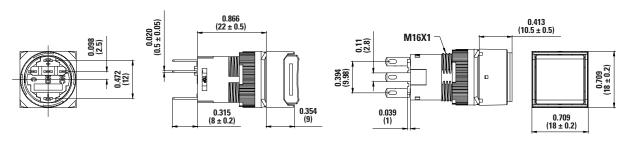


- 1. Pilot light & C2 CAP available on RD, SQ, or TA actuator style only
- 2. For C1 CAP only 3. Not available on C1 CAP

Standard View / Switch Type Illuminated Ø 5/8" (16 mm)



Pushbutton Ø 5/8" (16 mm)

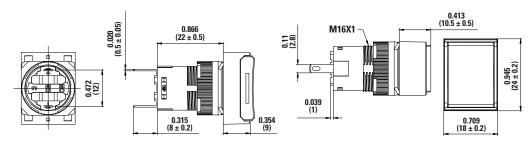




Panel Mount LED Sealed Pushbutton Switches

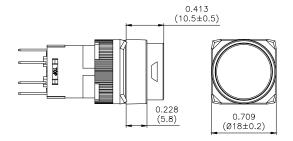


Pilot Lamp Ø 5/8" (16 mm)

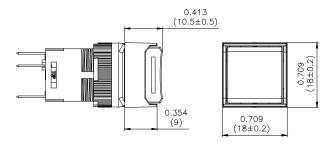


Actuator Style/ Cap Size

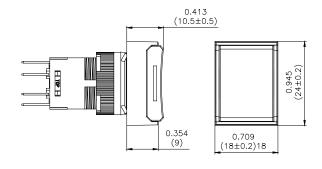
RD - Round



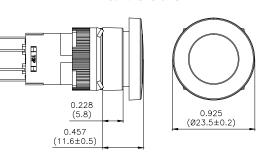
SQ - Square



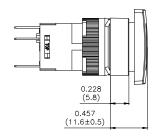
TA - Rectangular

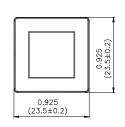


RV - Round Oversize

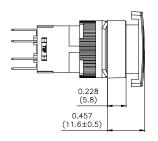


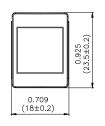
SV - Square Oversize





TV - Rectangular Oversize



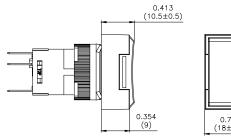


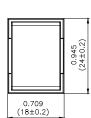


Panel Mount LED Sealed Pushbutton Switches







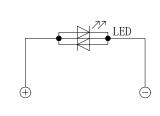


Contact Arrangement

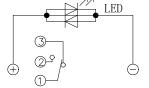
Pushbutton

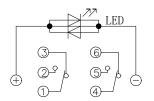






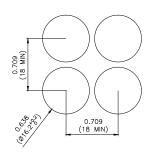
Illuminated



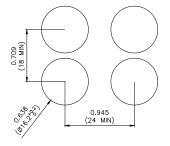


Mounting Holes Layout

Round / Square

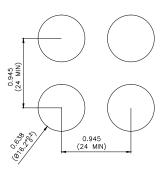






Oversize Round & Square

P - Pilot Light



Note:

Mounting panel thickness reference dia: 0.5 - 0.6 mm

Panel Mount LED Sealed Pushbutton Switches



LED - Lamp Rating

Voltage Range		6V AC/DC ± 5% 12V AC/DC ± 10%		24V AC/DC ± 10%		
Rated Voltage		6V AC/DC	6V AC/DC 12V AC/DC 24 V AC/DC			
Current Draw	DC		8 MA			
Current Draw	AC	9 MA				
Lamp Base Color / Lamp Body Resin Col		Illumination color / Porcelain white				
Life (reference value)	50,000 hours (brightness of LED Imap will half of the initial value when using DC only)				

Accessory Ordering Information

LED Lamp

	Rated Voltage	Ordering Code
000	6V AC/DC	PL06X ¹
	12V AC/DC	PL12X ¹
	24V AC/DC	PL24X ¹

Note: 1. X = choice of LED color

x	Color
2	White
3	Red
5	Yellow
6	Green
7	Blue
8	Orange

Switch Protective Guard for IP65 (180° Spring Return Cover)

Round PCS651



Square PCS652



Rectangular PCS653



Switch Protective Guard for IP40 & IP65

Rated	Cover Opening	For Actuator Type	Ordering Code	Rated	Cover Opening	For Actuator Type	Ordering Code
90° 180°	Round / Square	PC401	IP65	90° 180°	Round / Square	PC654	
	Rectangular	PC402			Rectangular	PC655	
	Round / Square	PC403			Round / Square	PC656	
	Rectangular	PC404			Rectangular	PC657	

Note:

Refer to spec for panel cutout dimensions and mounting instruction $\label{eq:cutout} % \begin{center} \end{constraint} \begin{center} \end{center}$

