KSA & KSL MKII Series
Sealed Tactile Switch with PC Pins 7.4 x 7.3mm, with 4.7 mm or 9.9 mm Hard Plastic Actuator





Specifications

Contact Arrangement	SPST, N.O.
Terminals	PC pins
Sealing	IP65 Double overmold on terminals

Electrical Specifications

	•	
	Silver	Gold
Maximum Power	1 VA	0.2 VA
Min. / Max. Voltage	20mV - 32VDC	
Min. / Max. Current	1 - 50 mA	1 - 10 mA
Dielectric Strength	≥ 250 Vrms	
Contact Resistance	≤ 100 mΩ	
Insulation Resistance	(100 V): ≥ $10^9 \Omega$	
Bounce Time	≤ 1 ms	

Environmental Specifications

	Silver	Gold
Operating Temperature	-40°C to 85°C	-40°C to 125°C
Storage Temperature	-40°C to 85°C	-55°C to 125°C

Process

Packaging	Delivered in boxes of 500 pieces (250 pieces for KSL)
Soldering	Wave soldering compatible with lead free soldering profile.

Description

KSA MKII series switch has the highest sealing performance, making it ideal for consumer, automotive and industrial applications that must withstand erosion and harsh environments, such as regular exposure to water. The KSA MKII is also highly responsive due to its excellent tactile feel.

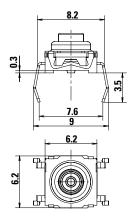
Features & Benefits

- Highest tact switch sealing performance
- Improved sealing through a modification of the crimping technique and to a double overmolding of the terminal
- Totally sealed
- Up to 1M operations
- RoHS compliant and compatible

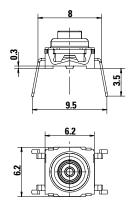
Applications

- Transportation
- Industrial
- Telecommunication networks
- Household appliances
- Heating control systems

KSA & KSL Manual Insertion (mm)



KSA & KSL Automatic Insertion (mm)





KSA & KSL MKII Series
Sealed Tactile Switch with PC Pins 7.4 x 7.3mm, with 4.7 mm or 9.9 mm Hard Plastic Actuator



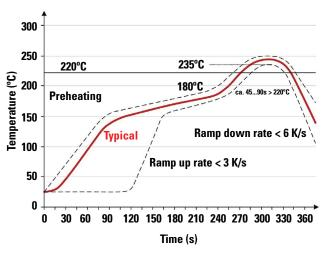
Mechanical Characteristics

Part #	Actuation Force (N)	Operating Life (operations)	Travel to make (mm)
KSA0M212	1.3 ± 0.3	100,000	0.5 ± 0.15
KSA0M312	1.3 ± 0.3	1,000,000	0.5 ± 0.15
KSA0M412	3.25 ± 0.5	100.000	0.6 ± 0.25
KSA0M512	5 ± 1.25		0.7 ± 0.25

Notes

Specifications listed above are for switches with standard options. For information on specific and custom switches, consult Customer Service Center. Other versions in terms of force, termination length and corrosion protection available. Please contact your sales representative. This data sheet does not provide enough information for applications which require a certain level of quality or safety such as automotive, medical systems, safety equipment. Please contact your sales representative to get contractual specification package

Soldering Profile



Note: Up to 2 reflow cycles in accordance with the above temperature profile

Soldering process: Depending on the application, this component is suited to the following methods:

- Terminals being silver or gold plated over a nickel barrier, the use of slightly activated flux is suitable.
- Lead free soldering process in accordance with the definition on the left.

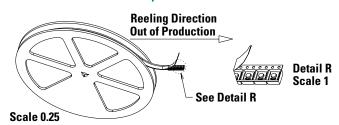


KSA & KSL MKII Series
Sealed Tactile Switch with PC Pins 7.4 x 7.3mm, with 4.7 mm or 9.9 mm Hard Plastic Actuator





Tape & Reel

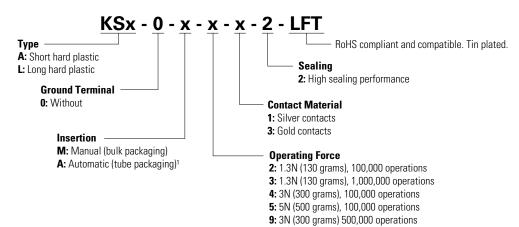


Packaging Details

Туре	Tape & reel
Number of Parts in Packaging	2,000
Other Information	Tape and reel per EIA 481
Transport Conditions	According to specification NF H00-060

Ordering Number

Our easy build-a-switch concept allows you to mix and match options to create the switch you need. To order, select desired option from each category and place it in the appropriate box. However, please note that all the combinations of these options are not feasible. For any part number different from those listed above, please consult your local representative.



1. Only available for KSA series

Liability Limitation

This datasheet does not provide enough information for applications that require a certain level of quality or safety such as automotive, medical systems, or safety equipement. Please contact customer service for the contractual specification package.

Disclaimer Notice - Information furnished is believed to be accurate and reliable. However, users should independently evaluate the suitability of and test each product selected for their own applications. Littelfuse products are not designed for, and may not be used in, all applications. Read complete Disclaimer Notice at http://www.littelfuse.com/disclaimer-electronics.

